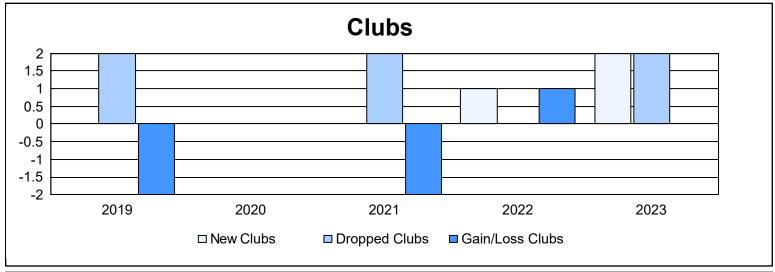
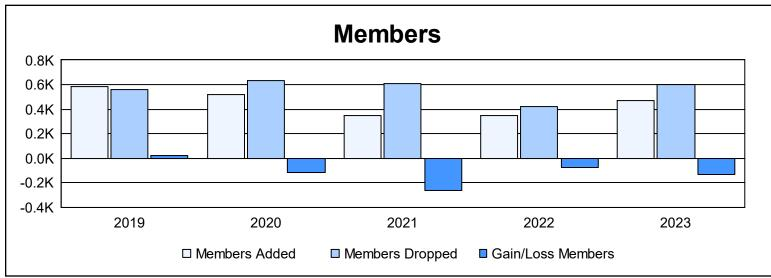
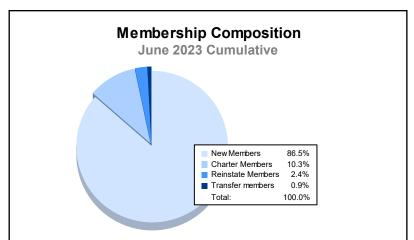
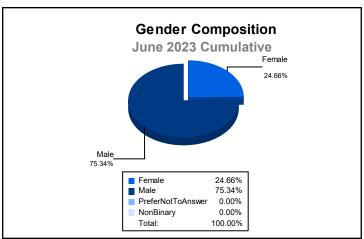
District 354 E As of June 2023 Cumulative

| Year | New Clubs | Dropped Clubs | Gain/ Loss Clubs | New Members | Charter Members | Reinstate Members | Transfer Members | Total Member Added | Total Members Dropped | Gain/ Loss Members |
|-----------|--------------|------------------|------------------------|----------------|--------------------|----------------------|---------------------|--------------------------|-----------------------------|--------------------------|
| 2018-2019 | 0 | 2 | -2 | 556 | 2 | 20 | 7 | 585 | 560 | 25 |
| 2019-2020 | 0 | 0 | 0 | 485 | 4 | 20 | 9 | 518 | 634 | -116 |
| 2020-2021 | 0 | 2 | -2 | 330 | 1 | 14 | 2 | 347 | 610 | -263 |
| 2021-2022 | 1 | 0 | 1 | 302 | 26 | 20 | 1 | 349 | 421 | -72 |
| 2022-2023 | 2 | 2 | 0 | 404 | 48 | 11 | 4 | 467 | 599 | -132 |
| Average | 1 | 1 | -1 | 415 | 16 | 17 | 5 | 453 | 565 | -112 |









MBR0065 Page 2 of 2 10/6/2023 2:54:26PM